SELF CARE 911

Lunch and Learn NCHR March 2023

Presented by: Aspire Integrative Wellness



OBJECTIVES

1. What is Self-care 911?

2. Learn how stress and the nervous system work together

3. How to handle extreme stress with Self-Care 911

4. Practice Self-care 911 techniques



What Is Self-Care 911?

- A set of emergency self-care strategies that can be used when a person is feeling overwhelmed or in crisis
- Designed to provide
 - Immediate relief
 - A sense of balance
 - Stability

_ ___ __

- Goal is to provide effective ways to manage intense emotions in stress
 - regain control
 - focus on well-being



Why is Self-care 911 Important?

- Quickly manages stress and regulates emotions
- Simple and easy to use
- Helps to feel
 - Grounded
 - Calm
 - Centered
- Helps to develop
 - Resiliency
 - Emotional regulation
- Improves overall well-being
- Reduces the risk of burnout





Stress on the Mind & Body



Effects of Stress On The Mind and Body

MENTAL HEALTH

PHYSICAL HEALTH

CARDIOVASCULAR HEALTH

SLEEP

EATING HABITS

SUBSTANCE ABUSE

RELATIONSHIPS



Effects of Stress On The Mind and Body

Mental health – memory, concentration, and decision making abilities

Physical health – headache, muscle tension, fatigue, digestive problems and weakening immune system

Cardiovascular health – increasing blood pressure, heart rate and cholesterol levels can increase the risk of heart disease and stroke **Sleep** – disruption in sleep patterns leading to insomnia, or difficulty, falling, or staying asleep

Eating habits – causes individuals to over or under eat, leading to weight gain, or weight loss

Substance abuse – increases the risk of substance abuse and addiction

Relationships – impacts social support networks



HYPERAROUSAL

Use mindfulness, grounding, Breath work

Overreactive, unclear thought, Emotionally distressed

Can't calm down

WINDOW OF TOLERANCE

The body is in its optimal state, Can access both reason and emotion, Mentally engaged

Shutting Down

Depressed, lethargic, numb, unmotivated Use mindfulness, breath work, physical activity

HYPOAROUSAL



The Nervous System



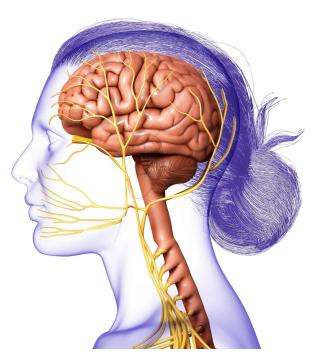
The Nervous System's Response to Stress Polyvagal Theory

- Autonomic nervous system with two main branches
 - **Sympathetic** nervous system the fight or flight
 - Parasympathetic nervous system promoting relaxation and restoring balance to the body (vagus nerve)
- Self-care techniques can stimulate the vagus nerve
 - Mindfulness
 - deep breathing, humming, meditation and yoga
 - Physical touch
 - hugging, holding and tapping



The Vagus Nerve

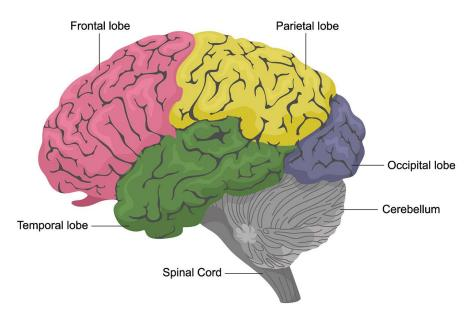
- Parasympathetic nervous system
- One of the largest nerves in the human body
- Regulates the body's response to stress
- Controls heart rate and regulates breathing
 - Promotes feelings of calm and relaxation





The Impact of Stress on the Brain

- Stress hormones
 - Adrenaline and Cortisol
- Increased activity in certain areas of the brain
 - Processing emotions
 - increasing anxiety and fear
 - Form/process memories
 - decreased memory recall and memory problems
- Chronic brain activation
 - physical and health problem





Self Care 911 Techniques



General Instructions In A Crisis

The fight, flight or freeze response is a natural survival mechanism that prepares the body to respond to perceived danger. May have increased heart rate, rapid, breathing, sweating and muscle tension.

Ways you can help someone through this response:

- Provide a safe and calm environment
- Focus on breathing
- Listen without judgment
- Be empathetic
- Seek professional help!



Self-Care 911 Techniques

Humming Ice/Extreme Cold Tapping Deep Breathing

Holding Hugging Wall Push Cross Crawl



Self-Care 911 Techniques

These practices can help individuals feel more







Participation Optional

You are invited to participate in a brief demonstration of each of these techniques. Participate as much as you feel comfortable. Just watch if that is best for you right now.

After each exercise, tune in to notice any changes in your body or mind.

You can make a regular practice of your favorite Self-care 911 techniques so that you are able to use them when stressed.



Humming

- Stimulates the vagus nerve
 - Sends vibration signals to the brain that reduce stress
- Relieves tension in the jaw, neck, and throat
- Hum a slow and steady tone that is synchronized with your breathing
- Continue for as long as you feel comfortable



Ice/Extreme Cold

- Calms your mind
- Immediately decreases anxiety levels
- Apply ice and take deep breaths
 - Focus on your breathing
- Gradually increase exposure to cold over time
- Listen to your body and stop applying ice if you feel any discomfort



Tapping

- Improves emotional regulation
- Reduces physical symptoms associated with stress and trauma
 - Promotes a sense of calm and well-being
- Tap gently and rhythmically for the desired response
 Tap the head, neck, shoulders, chest, arms, back, legs and torso



Emotional Freedom Technique (EFT)

- Tapping on specific points of the body to relieve symptoms of stress and negative emotions.
 - clears blockages and restores balance
- Identify the issue and tap specific points on the body
- Repeating affirmations
 - Reframes the issue in a more positive light



Mindfulness



Mindfulness

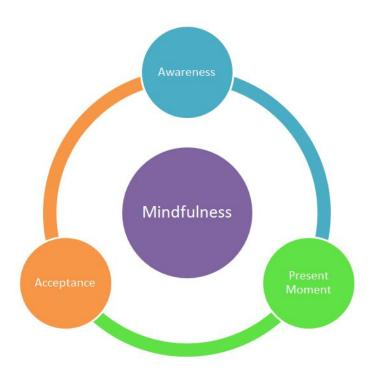
Mindfulness has become a widely accepted stress reduction technique that involves using meditative techniques to help focus on being intensely aware of what a person is sensing and feeling in the present moment.



Mindfulness

Practicing mindfulness involves

- Breathing methods
- Guided imagery





What Most People Don't Know About Mindfulness

Most people don't know that mindfulness techniques and meditation can exacerbate symptoms of traumatic stress.

Be aware that at least one person in a room may be struggling with trauma.

"When instructed to pay close attention to the inner world, people struggling with trauma, can experience flashbacks, dysregulation, or dissociation." ~David Treleven



Be Aware When Practicing Mindfulness

- Be aware of the possibility of negative responses when encouraging mindfulness
- Be informed and compassionate
 - Keep eyes open when uncomfortable
 - \circ Shift their position moving side to side



Deep Breathing

- Deep breathing
 - slows down the heart rate
 - \circ calms the body
- Take slow, deep breaths
 - Inhale through your nose
 - Exhale through your mouth
- Allow your exhale to be longer than your inhale
- Pause for a comfortable length of time after you inhale and after you exhale



Head Holding

- Activates pressure points in the head that are associated with relaxation and calmness
- Gently cradle head in the palms of your hands
- Be gentle and listen to your body
 - Avoid any pressure that might cause discomfort
- Repeat as often as needed



Heart Holding

- Activates vagus nerve
 relaxation and calmness
- Stimulates oxytocin
 - calming and soothing
- Be gentle and avoid excess pressure
- Repeat as often as necessary



Hugging

- Hugging triggers
 - Oxytocin
 - Calming
 - \circ Soothing
- Simple and effective
- Repeat as often as needed



Push Against The Wall

- Releases tension in the body
- Promotes a sense of grounding
- Push against the wall or solid surface in a standing position
 - Simple and effective technique
 - Can be done anywhere and anytime
- Listen to your body to avoid discomfort



Cross Crawl

- Promotes a sense of balance and grounding
- Involves alternate movements
 - knees and elbows
 - crossing the midline of the body
- Cross crawl can be done anywhere and anytime
- Remember to listen to your body to avoid discomfort



Application of Techniques



How To Apply These Techniques

Effective use of self-care 911 techniques...

- 1. Make self-care a priority
 - Allocate time each day
- 2. Find what works best
 - > Experiment
- 3. Be patient
 - Effectiveness is developed over time

- 4. Practice regularly
 - Reinforces techniques
 - > Consistency is key
- 5. Seek help
 - If self-care techniques are not working seek professional help



How To Develop A Comprehensive Self-Care Plan

- Helps to prioritize wellbeing
- Self-care needs and preferences are unique
- Be flexible and experiment

Steps:

- 1. Identify personal stressors
- 2. Assess current self-care practices
- 3. Set goals
- 4. Create a self-care routine
- 5. Consider outside support
- 6. Evaluate and adjust



Conclusion

- Prioritize self-care
- Develop a personal self-care plan
 - NOT a one-size-fits-all approach
- Work with a qualified mental health professional

Self-care 911 can play a critical role in.....

- Helping others who have experience trauma
 - \circ Coping
 - Building resilience
 - Living fulfilling lives
- Supporting both physical and mental health



ASPIRE

---- INTEGRATIVE WELLNESS -----

info@aspireintegrativewellness.com (980) 296-0044

www.aspireintegrativewellness.com